

Ingram, Wallis & Co., P.C.

CERTIFIED PUBLIC ACCOUNTANTS

March 16, 2018

Brazos County Board of Health Brazos County Health District

We have audited the financial statements of the governmental activities, and the general fund of the Brazos County Health District (the "Department") for the year ended September 30, 2017. Professional standards require that we provide you with information about our responsibilities under generally accepted auditing standards and *Government Auditing Standards* as well as certain information related to the planned scope and timing of our audit. We have communicated such information in our letter to you dated December 11. 2017. Professional standards also require that we communicate to you the following information related to our audit.

Significant Audit Findings

Qualitative Aspects of Accounting Practices

Management is responsible for the selection and use of appropriate accounting policies. The significant accounting policies used by the Department are described in Note 1 to the financial statements. No new accounting policies were adopted and the application of existing policies was not significantly changed during the year. We noted no transactions entered into by the Department during the year for which there is a lack of authoritative guidance or consensus. All significant transactions have been recognized in the financial statements in the proper period.

Accounting estimates are an integral part of the financial statements prepared by management and are based on management's knowledge and experience about past and current events and assumptions about future events. Certain accounting estimates are particularly sensitive because of their significance to the financial statements and because of the possibility that future events affecting them may differ significantly from those expected.

The financial statement disclosures are neutral, consistent, and clear.

Difficulties Encountered in Performing the Audit

We encountered no significant difficulties in dealing with management in performing and completing our audit.

Corrected and Uncorrected Misstatements

Professional standards require us to accumulate all known and likely misstatements identified during the audit, other than those that are clearly trivial, and communicate them to the appropriate level of management. The attached schedule summarizes uncorrected misstatements of the financial statements. Management has determined that their effects are immaterial, both individually and in the aggregate, to the financial statements taken as a whole. In addition, none of the misstatements detected as a result of audit procedures and corrected by management were material, either individually or in the aggregate, to the financial statements taken as a whole.

Disagreements with Management

For purposes of this letter, a disagreement with management is a financial accounting, reporting, or auditing matter, whether or not resolved to our satisfaction, that could be significant to the financial statements or the auditor's report. We are pleased to report that no such disagreements arose during the course of our audit.

Management Representations

We have requested certain representations from management that are included in the management representation letter dated March 16, 2018.

Management Consultations with Other Independent Accountants

In some cases, management may decide to consult with other accountants about auditing and accounting matters, similar to obtaining a "second opinion" on certain situations. If a consultation involves application of an accounting principle to the Department's financial statements or a determination of the type of auditor's opinion that may be expressed on those statements, our professional standards require the consulting accountant to check with us to determine that the consultant has all the relevant facts. To our knowledge, there were no such consultations with other accountants.

Other Audit Findings or Issues

We generally discuss a variety of matters, including the application of accounting principles and auditing standards, with management each year prior to retention as the Department's auditors. However, these discussions occurred in the normal course of our professional relationship and our responses were not a condition to our retention.

Other Matters

We applied certain limited procedures to the management's discussion and analysis, pension plan information, other post-employment benefits information, and budgetary comparison information, which are required supplementary information (RSI) that supplements the basic financial statements. Our procedures consisted of inquiries of management regarding the methods of preparing the information and comparing the information for consistency with management's responses to our inquiries, the basic financial statements, and other knowledge we obtained during our audit of the basic financial statements. We did not audit the RSI and do not express an opinion or provide any assurance on the RSI. We were not engaged to report on the statistical section, which accompanies the financial statements but is not RSI. We did not audit or perform other procedures on this other information and we do not express an opinion or provide any assurance on it.

Restriction on Use

This information is intended solely for the use of management of the Department, the Brazos County Board of Health and others within the entity and is not intended to be, and should not be, used by anyone other than these specified parties.

Very truly yours, Ompon Ingron, Well

Ingram, Wallis & Company, P.C. U

Brazos County Health District Cumulative Effect of Passed Audit Adjustments For the year ended September 30, 2017

_		Statement of Net Position Assets Liabilities Net Position		Statement of A Revenue		of A	<u>ctivities</u> Expense		
To reverse prior year passed audit adjustments	\$		\$		\$ 4,163	\$	(68,470)	\$	64,307
Inventory Revenue Unavailable Revenue Expense To record vaccine inventory at 9/30/1	7	87,642		(87,642)			87,642		(87,642)
In-kind Revenue In-kind Expense To properly state STD in-kind revenue	9		÷ ,				2,714		(2,714)
Total	\$	87,642	\$	(87,642)	\$ 4,163	\$	21,886	\$	(26,049)


BRAZOS COUNTY, TEXAS HEALTH DISTRICT

Financial Statements September 30, 2017



Prepared by:


Katie Conner, C.P.A. County Auditor Ken E. Bost Director



BRAZOS COUNTY HEALTH DISTRICT For the Year Ended September 30, 2017

TABLE OF CONTENTS

	Page No.
Independent Auditors' Report	1-2
Management's Discussion and Analysis	3-8
Basic Financial Statements:	
Government-wide Financial Statements:	
Statement of Net Position	9
Statement of Activities	10
Fund Financial Statements:	
Balance Sheet – Governmental Fund	11
Reconciliation of Balance Sheet – Governmental Fund to	
Statement of Net Position	12
Statement of Revenues, Expenditures, and Changes in Fund Balance	
- Governmental Fund	13
Reconciliation of Changes in Fund Balance – Governmental Fund to	
Changes in Net Position – Governmental Activities	14
Statement of Net Position – Fiduciary Funds	15
Statement of Change in Net Position – Fiduciary Funds	16
Notes to the Basic Financial Statements	17-39
Required Supplementary Information:	
Schedule of Revenues, Expenditures, and Changes in Fund Balance	
- Budget and Actual	40
Other Post Employment Benefits Schedule of Funding Progress	40 41
Schedule of Changes in the Department's Net Pension Liability and	41
Related Ratios	42
Schedule of Department Contributions	42
Schedule of Department Contributions	43
Statistical Section	44-47
Independent Auditors' Report on Internal Control Over Financial Reporting	
and on Compliance and Other Matters Based on an Audit of Financial	
Statements Performed in Accordance with Government Auditing Standards	48-49
Schedule of Findings and Questioned Costs	
For the Year Ended September 30, 2017	50
Status of Prior Year Findings and Questioned Costs	
For the Year Ended September 30, 2017	51
1 of the Tour Ended September 50, 2017	<i>c</i> .





Ingram, Wallis & CO.P.C.

CERTIFIED PUBLIC ACCOUNTANTS

INDEPENDENT AUDITORS' REPORT

Brazos County Board of Health Brazos County Health District Bryan, Texas

We have audited the accompanying financial statements of the governmental activities and the general fund of the Brazos County Health District (the "Department") as of and for the year ended September 30, 2017, and the related notes to the financial statements, which collectively comprise the Department's basic financial statements as listed in the table of contents.

Management's Responsibility for the Financial Statements

Management is responsible for the preparation and fair presentation of these financial statements in accordance with accounting principles generally accepted in the United States of America; this includes the design, implementation, and maintenance of internal control relevant to the preparation and fair presentation of financial statements that are free from material misstatement, whether due to fraud or error.

Auditor's Responsibility

Our responsibility is to express opinions on these financial statements based on our audit. We conducted our audit in accordance with auditing standards generally accepted in the United States of America and the standards applicable to financial audits contained in *Government Auditing Standards*, issued by the Comptroller General of the United States. Those standards require that we plan and perform the audit to obtain reasonable assurance about whether the financial statements are free from material misstatement.

An audit involves performing procedures to obtain audit evidence about the amounts and disclosures in the financial statements. The procedures selected depend on the auditor's judgment, including the assessment of the risks of material misstatement of the financial statements, whether due to fraud or error. In making those risk assessments, the auditor considers internal control relevant to the entity's preparation and fair presentation of the financial statements in order to design audit procedures that are appropriate in the circumstances, but not for the purpose of expressing an opinion on the effectiveness of the entity's internal control. Accordingly, we express no such opinion. An audit also includes evaluating the appropriateness of accounting policies used and the reasonableness of significant accounting estimates made by management, as well as evaluating the overall presentation of the financial statements.

We believe that the audit evidence we have obtained is sufficient and appropriate to provide a basis for our audit opinions.

Opinions

In our opinion, the financial statements referred to above present fairly, in all material respects, the respective financial position of the governmental activities and the general fund of the Department as of September 30, 2017, and the respective changes in financial position for the year then ended in accordance with accounting principles generally accepted in the United States of America.

1

Emphasis of Matter

As discussed in Note 1, the financial statements present only the Brazos County Health District and are not intended to present fairly the financial position of Brazos County, Texas and the results of its operations in conformity with accounting principles generally accepted in the United States of America.

Other Matters

Required Supplementary Information

Accounting principles generally accepted in the United States of America require that the management's discussion and analysis, budgetary comparison information, pension plan information, and other post employment benefits information on pages 3-8 and 40–43 be presented to supplement the basic financial statements. Such information, although not a part of the basic financial statements, is required by the Governmental Accounting Standards Board, who considers it to be an essential part of financial reporting for placing the basic financial statements in an appropriate operational, economic, or historical context. We have applied certain limited procedures to the required supplementary information in accordance with auditing standards generally accepted in the United States of America, which consisted of inquiries of management about the methods of preparing the information and comparing the information for consistency with management's responses to our inquiries, the basic financial statements, and other knowledge we obtained during our audit of the basic financial statements. We do not express an opinion or provide any assurance on the information because the limited procedures do not provide us with sufficient evidence to express an opinion or provide any assurance.

Other Information

Our audit was conducted for the purpose of forming opinions on the financial statements that collectively comprise the Department's basic financial statements. The statistical section is presented for purposes of additional analysis and is not a required part of the basic financial statements. The statistical section has not been subjected to the auditing procedures applied in the audit of the basic financial statements and, accordingly, we do not express an opinion or provide any assurance on it.

Other Reporting Required by Government Auditing Standards

In accordance with *Government Auditing Standards*, we have also issued our report dated March 16, 2018, on our consideration of the Department's internal control over financial reporting and on our tests of its compliance with certain provisions of laws, regulations, contracts, and grant agreements and other matters. The purpose of that report is to describe the scope of our testing of internal control over financial reporting and compliance and the results of that testing, and not to provide an opinion on internal control over financial reporting or on compliance. That report is an integral part of an audit performed in accordance with *Government Auditing Standards* in considering the Department's internal control over financial reporting and compliance.

Bryan, Texas March 16, 2018

Ingram, Wallis ; Campany

MANAGEMENT'S DISCUSSION AND ANALYSIS (Unaudited) For the Year Ended September 30, 2017

This section of the Brazos County Health District (the "Department") annual financial report presents management's discussion and analysis ("MD&A") of the financial performance of the primary government during the fiscal year ended September 30, 2017. Please read the MD&A in conjunction with the Department's basic financial statements following this section.

FINANCIAL HIGHLIGHTS

• The total government-wide liabilities (and deferred inflows of resources) of the Department exceeded the assets (and deferred outflows of resources) at September 30, 2017 by \$1,866,557, and are reported as a net deficit of the primary government.

• As of September 30, 2017, the Department governmental fund reported fund balance of \$1,111,155, 99.36% of which is available to meet the Department's current and future needs (unassigned fund balance). The remaining 0.64% is nonspendable for prepaid expenses. The fund balance represents 25.41% of total governmental fund expenditures.

OVERVIEW OF THE FINANCIAL STATEMENTS

This discussion and analysis is intended to serve as an introduction to the Department's basic financial statements. The Department's basic financial statements are comprised of three components: 1) government-wide financial statements; 2) fund financial statements and 3) notes to the basic financial statements. Required supplementary information is included in addition to the basic financial statements.

Government-wide financial statements are designed to provide readers with a broad overview of Department finances, in a manner similar to a private-sector business. They include a statement of net position and a statement of activities. Both of these statements are presented using the accrual method of accounting; therefore, revenues and expenses are taken into account regardless of when cash is received or paid.

The statement of net position presents information on all Department assets, liabilities, and deferred inflows/outflows of resources, with the difference reported as net position. Over time, increases or decreases in net position may serve as a useful indicator of whether the financial position of the Department is improving or deteriorating.

The statement of activities presents information showing how net position changed during the most recent fiscal year. All changes in net position are reported as soon as the underlying event giving rise to the change occurs, regardless of the timing of related cash flows. Thus, revenues and expenses are reported in this statement for some items that will result in cash flows in future fiscal periods.

The governmental activities of the Department include general administration, environmental services, clinic services, lab services, immunization services, infectious disease, tuberculosis

services, regional health programs, bioterrorism preparedness and the Medicaid transformation waiver programs (medical records and HIV testing).

Fund Financial Statements - Funds are groupings of related accounts that are used to maintain control over resources that have been segregated for specific activities or objectives. The Department uses fund accounting to ensure and demonstrate finance-related legal compliance. The Department maintains a governmental fund and a fiduciary fund.

Governmental funds are used to account for essentially the same functions reported as governmental activities in the government-wide financial statements. However, unlike the government-wide financial statements, governmental fund financial statements focus on near-term inflows and outflows of spendable resources, as well as on balances of spendable resources available at the end of the fiscal year. Such information may be useful in evaluating the Department's near-term financing requirements.

Because the focus of governmental funds is narrower than that of the government-wide financial statements, it is useful to compare the information presented for governmental funds with similar information presented for governmental activities in the government-wide financial statements. By doing so, readers may better understand the long-term impact of the government's near-term financing decisions. Both the governmental fund balance sheet and the governmental fund statement of revenues, expenditures, and changes in fund balance provide a reconciliation to facilitate this comparison between the governmental fund and governmental activities.

Fiduciary Funds are used to report assets held in a trustee or agency capacity for others and therefore cannot be used to support the government's own programs. One OPEB trust fund is presented under this category. Fiduciary Funds are not reflected in the government-wide financial statements because the resources of those funds are not available to support the Department's own programs.

Notes to the Financial Statements provide additional information that is essential to a full understanding of the data provided in the government-wide and fund financial statements. The notes can be found on pages 17-39 of this report.

Required Supplementary Information is presented concerning the Department's General Fund budgetary schedule. The Department adopts an annual budget for this fund. A budgetary comparison schedule, which includes the original and final amended budget and actual figures, has been provided to demonstrate compliance with this budget. Also presented in this section are the Schedule of Funding Progress for Other Post Employment Benefits and the pension related schedules required by GASB 68. Required supplementary information can be found on pages 40-43 of this report. Brazos County Health District MD&A – For Year Ended September 30, 2017 (Continued)

GOVERNMENT-WIDE FINANCIAL ANALYSIS

As noted earlier, net position may serve over time as a useful indicator of a government's financial position. In the case of the Department, liabilities (and deferred inflows of resources) exceeded assets (and deferred outflows of resources) by \$1,866,557 at the close of the most recent fiscal year. Comparative information for fiscal year 2016 and 2017 is presented in the following table.

Condensed Statement of Net Position September 30, 2017 With Comparative Totals September 30, 2016

	2017		2016	
	Governmental		Governmental	
	A	<u>Activities</u>	Activities	
-				
Current assets	\$	1,178,389		1,704,940
Capital assets		274,279		251,216
Total assets		1,452,668		1,956,156
Deferred Outflows of Resources		686,312		780,780
Total Deferred Outflows of Resources		686,312		780,780
Current liabilities		136,372		183,515
Other liabilities		3,815,139	,	3,419,364
Total liabilities		3,951,511	-	3,602,879
Deferred Inflows of Resources		54,026		69,315
Total Deferred Inflows of Resources		54,026		69,315
Net position (deficit):				
Net investment in capital assets		274,279		251,216
Unrestricted	_ (2,140,836)	(1	,186,474)
Total net position (deficit)	\$ (1,866,557)		(935,258)

The Department has a current fiscal year investment of \$274,279 in capital assets (e.g. leasehold improvements, equipment and vehicles). The main use of these capital assets is to provide services to citizens; consequently, these assets are not available for future spending. This amount reflects a \$23,046 increase in the balance of capital assets net of accumulated depreciation from the previous fiscal year.

The remaining balance of the Department's current fiscal year net deficit represents unrestricted net deficit, which is a \$954,362 increase from the previous fiscal year ending September 30, 2016.

At the end of the current fiscal year, the Department reported a decrease of net position in its governmental activities. The principal component of this decrease (\$931,299) can be attributed to the OPEB Obligation accrued for the year per GASB 45.

The following table indicates changes in net position (deficit) for governmental activities: Changes in Net Position (Deficit)

		Governmenta 2017	al Activities 2016
Revenues:			
Program revenues:			
Charges for services	\$	777,322	\$ 812,518
Operating grants and contributions		1,128,746	1,167,792
General revenues:			
Funding from Brazos County		1,322,478	920,308
Funding from City of Bryan		326,500	326,500
Funding from City of College Station		331,000	331,000
Unrestricted investment earnings		4,081	4,315
Miscellaneous	_	3,202	4,509
Total revenues		3,893,329	3,566,942
Expenses:			
Administration		634,792	555,142
Environmental		1,363,281	1,116,177
Clinic		379,610	376,450
Lab		261,419	222,771
Immunization		1,312,282	1,083,098
Infectious Disease		142,082	80,297
Regional health		265,983	236,013
Bioterrorism preparedness		264,146	221,209
Bioterrorism discretionary		-	30,367
Tuberculosis		131,082	117,970
Medical records		60,000	112,496
HIV testing		9,951	24,858
Total expenses		4,824,628	4,176,848
Change in net position (deficit)		(931,299)	(609,906)
Net position (deficit) - beginning		(935,258)	(325,352)
Impact of change in accounting principle		-	-
Net position (deficit) - ending	\$	(1,866,557)	\$ (935,258)

In fiscal year 2017, the Department's revenues increased by \$326,387 (9.15%). A higher indirect cost rate percentage for the County resulted in the amount of revenue funded by the County increasing by \$388,045. The increase was offset by a decrease in service revenues of \$35,195 and operating grant contributions of \$39,046.

For the year ended September 30, 2017, the increase in expenses for the Department of \$647,797 was due to an increase in salary and benefits.

FINANCIAL ANALYSIS OF FUNDS

Governmental Fund - The Department's major general government functions are contained in the General Fund. The focus of the Department's general fund is to provide information on near-term inflows, outflows, and balances of spendable resources. Such information is useful in assessing the Department's financing requirements. In particular, unassigned fund balance may serve as a useful measure of a government's net resources available for spending at the end of the fiscal year.

At September 30, 2017, the Department's general fund reported fund balances of \$1,111,155 a decrease of \$479,204 in comparison with the prior year. 99.36% of the fund balance constitutes unassigned fund balance, which is available to meet the Department's current and future needs. The remaining 0.64% is nonspendable for prepaid expenses.

There was an increase of \$326,387 in revenues for FY 2017. The total funding from the Department of State Health Services increased by \$95,224 however there was a decrease of \$134,270 in revenues from Health and Human Services for the Medicaid transformation waiver programs. The Medicaid transformation waiver programs that began in FY 2013 continued through FY 2017. There was an increase of \$402,170 in revenues from the County due to an increase in In-Kind contributions.

An increase in In-Kind salary and benefits from Brazos County as well as In-Kind funding from the Department of State Health Services contributed to the increase in expenditures for FY 2017 of \$575,384.

BUDGETARY HIGHLIGHTS

The Department received in-kind support from its member entities and the Texas Department of State Health Services (DSHS). The budget for the County in-kind support for the current fiscal year was based on the FY2016 Consolidated Local Central Services, Cost Allocation Plan & Indirect Cost Rate Proposal for Brazos County, Texas. The indirect cost rate available at time of budget preparation and used for FY2017 was 44.69%.

At the end of the fiscal year, actual revenues were \$288,191 more than the final amended budgeted amount (which includes all in-kind support).

At the end of the fiscal year, actual expenditures were \$65,123 less than the final amended budgeted amount (which includes all in-kind support).

CAPITAL ASSETS

The Department's investment in capital assets for its governmental activities as of September 30, 2017, amounted to \$274,279 (net of accumulated depreciation). This investment in capital assets includes leasehold improvements, equipment, and vehicles. The total increase in the Department's investment in capital assets for the current period was \$23,063 or 9.2%. The increase was due to the purchase of a vehicle for the Environmental division and equipment for the Administration division that was offset by depreciation expense of \$36,905.

ECONOMIC FACTORS


The Brazos County Board of Health ("the Board") adopted the 2017-2018 budget on September 18, 2017. The budget was adopted based on estimated balances that would be available at the end of fiscal year 2017 and estimated revenues to be received in fiscal year 2018. The Board considered the following factors:

- In-Kind support from DSHS and Brazos County is projected to be higher for 2018.
- The contribution from Brazos County, City of College Station, and City of Bryan are increased by 10%.
- Revenues from HHSC for the Medicaid transformation waiver programs are projected to be lower for 2018.

REQUESTS FOR INFORMATION

This financial report is designed to provide a general overview of the Department's finances for all those with an interest in the Department's finances. Questions concerning any of the information provided in this report or requests for additional financial information should be addressed to the Brazos County Auditor's Office, 200 South Texas Avenue, Suite 218, Bryan, Texas, 77803.

BRAZOS COUNTY HEALTH DISTRICT FINANCIAL SECTION



BRAZOS COUNTY HEALTH DISTRICT STATEMENT OF NET POSITION September 30, 2017

	Governmental Activities	
ASSETS		
Current Assets:		
Cash	\$	1,011,568
Prepaid expenditures		7,153
Receivables:		
Texas Department of State Health Services		84,902
Texas Health and Human Services Commission		11,400
Other		63,366
Total Current Assets		1,178,389
Noncurrent Assets:		
Capital assets:		
Leasehold improvements		846,563
Buildings		48,000
Machinery and equipment		732,889
Less: Accumulated depreciation		(1,353,173)
Total Noncurrent Assets		274,279
Total Assets		1,452,668
DEFERRED OUTFLOWS OF RESOURCES		
Pension contributions after the measurement date		181,533
Difference between projected and actual earnings on pension plan		442,461
Change in assumptions or inputs		46,992
Economic/Demographic Gain		15,326
Total Deferred Outflows of Resources		686,312
LIABILITIES		
Current Liabilities:		
Accounts payable		28,809
Accrued salaries and benefits		38,425
Compensated absences		69,138
Total Current Liabilities		136,372
Noncurrent Liabilities		
Due in more than one year		3,815,139
Total Noncurrent Liabilities		3,815,139
Total Liabilities		3,951,511
DEFERRED INFLOWS OF RESOURCES		
Differences between expected and actual pension experience		52,195
Change in pension allocated share		1,831
Total Deferred Inflows of Resources		54,026
NET POSITION (DEFICIT)		
Net investment in capital assets		274,279
Unrestricted		(2,140,836)
Total Net Position (Deficit)	\$	(1,866,557)

BRAZOS COUNTY HEALTH DISTRICT STATEMENT OF ACTIVITIES For the Year Ended September 30, 2017

		Program Revenues		Net (Expense) Revenue and	
		Operating		Changes in Net Position	
Eurotions/Drograms	Funancas	Charges for Services	Grants and Contributions	Governmental	
Functions/Programs	Expenses	for Services	Contributions	Activities	
Primary Government					
Governmental activities:					
Administration	\$ 634,792	\$	\$	\$ (634,792)	
Environmental	1,363,281	587,395		(775,886)	
Clinic	379,610	48,100		(331,510)	
Lab	261,419	68,548		(192,871)	
Immunization	1,312,282	59,955	757,966	(494,361)	
Infectious Disease	142,082		89,781	(52,301)	
Regional Health	265,983		87,669	(178,314)	
Bioterrorism Preparedness	264,146		144,514	(119,632)	
Tuberculosis	131,082	13,324	41,736	(76,022)	
Medical Records	60,000			(60,000)	
HIV Testing	9,951		7,080	(2,871)	
Total	\$ 4,824,628	\$ 777,322	\$ 1,128,746	(2,918,560)	

General revenues:	
Funding from Brazos County	1,322,478
Funding from City of Bryan	326,500
Funding from City of College Station	331,000
Unrestricted investment earnings	4,081
Miscellaneous	3,202
Total general revenues	 1,987,261
Change in net position (deficit)	(931,299)
Net position (deficit) - beginning	 (935,258)
Net position (deficit) - ending	\$ (1,866,557)

BRAZOS COUNTY HEALTH DISTRICT BALANCE SHEET - GOVERNMENTAL FUND September 30, 2017

	Total Governmental Fund	
ASSETS		
Cash	\$	1,011,568
Prepaid Expenditures		7,153
Receivables:		
Texas Department of State Health Services		84,902
Federal HHSC		11,400
Other		62,813
Interest		553
TOTAL ASSETS	\$	1,178,389
LIABILITIES AND FUND BALANCE Liabilities Accounts Payable Accrued Salaries and Benefits Total Liabilities	\$	28,809 38,425 67,234
Fund Balance		
Nonspendable		7,153
Unassigned		1,104,002
Total Fund Balance		1,111,155
TOTAL LIABILITIES AND FUND BALANCE	\$	1,178,389

BRAZOS COUNTY HEALTH DISTRICT RECONCILIATION OF BALANCE SHEET - GOVERNMENTAL FUND TO STATEMENT OF NET POSITION September 30, 2017

Amounts reported for governmental activities in the statement of net position are different because:

Total fund balancegovernmental fund		\$ 1,111,155
Capital assets used in governmental activities are not financial resources and therefore are not reported as assets in governmental funds.		274,279
Deferred outflows of resources represent a consumption of net position that applies to future periods and therefore will not be recognized as an outflow of resources until then.		
Difference Between Projected and Actual Earnings on Pension Plan Pension Contributions After the Measurement Date Change in asumptions or inputs	442,461 181,533 46,992	
Economic/Demographic Gain	15,326	686,312
Liabilities for compensated absences are due within one year, but are not reported as liabilities in the funds.		(69,138)
Long-term liabilities are not due and payable in the current period and therefore are not reported as liabilities in the funds:		
OPEB Obligation		(2,601,034)
Net Pension Liability		(1,214,105)
Deferred inflows of resources represent an acquistion of net postiion that applies to to future periods and therefore will not be recognized as an inflow of resources until then. Deferred inflows of resources are not reported in the governmental funds: Differences Between Expected and Actual Pension Experience	(52,195)	
Change in pension allocated share	(1,831)	 (54,026)
Total net positiongovernmental activities		\$ (1,866,557)

BRAZOS COUNTY HEALTH DISTRICT STATEMENT OF REVENUES, EXPENDITURES AND CHANGES IN FUND BALANCE GOVERNMENTAL FUND For the Year Ended September 30, 2017

	Total Governmental Fund	
REVENUES		
Intergovernmental		
Brazos County	\$	1,322,478
City of Bryan		326,500
City of College Station		331,000
Texas Department of State Health Services		1,121,666
Texas Health and Human Services Commission		7,080
Program Income		
Health Service Fees		574,015
Clinic		121,379
Environmental		13,380
Laboratory		68,548
Interest		4,081
Other		3,202
TOTAL REVENUES		3,893,329
EXPENDITURES Salary and Wages		2,428,016
Employee Benefits		754,424
Departmental Support		750,207
Repairs and Maintenance		26,863
Minor Acquisitions		19,970
Contract Services		66,820
Facility		191,381
Professional Services		69,968
Community Contracts		4,916
Capital Outlay		59,968
TOTAL EXPENDITURES		4,372,533
Net Change in Fund Balance		(479,204)
FUND BALANCE, BEGINNING OF YEAR		1,590,359
FUND BALANCE, END OF YEAR	\$	1,111,155

BRAZOS COUNTY HEALTH DISTRICT RECONCILIATION OF CHANGES IN FUND BALANCE - GOVERNMENTAL FUND TO CHANGES IN NET POSITION - GOVERNMENTAL ACTIVITIES For the year ended September 30, 2017

Amounts reported for governmental activities in the statement of activities are different because:

Net change in fund balancesgovernmental fund		\$ (479,204)
Governmental funds report capital outlays as expenditures. However, in the statement of activities the cost of those assets is allocated over their estimated useful lives and reported as depreciation expense. This is the amount by which depreciation expense exceeded capital outlays in the current period.		
Capital outlay Depreciation expense	59,968 (36,905)	23,063
The liabilities for compensated absences are accrued at the government-wide level but not at the fund level. This is the current year change in those liabilities, reported as expense in the statement of activities.		(204)
The OPEB obligation per GASB 45 is accrued at the government-wide level but not at the fund level. This is the current year change in those liabilities, reported as expense in the statement of activities.		(352,188)
The net pension liability per GASB 68 is accrued at the government-wide level but not at the fund level. This is the current year change in those liabilities, reported as expense in the statement of activities.		 (122,766)
Change in net position of governmental activities		\$ (931,299)

BRAZOS COUNTY HEALTH DISTRICT STATEMENT OF NET POSITION FIDUCIARY FUNDS For the Year Ended September 30, 2017

Tor the Tear Ended September 50, 2017

ASSETS	OPEB	Trust Fund
Cash and cash equivalents	\$	20,245
Total Assets		20,245

NET POSITION


Assets Held inTrust for OPEB Benefits	20,245
Total Net Position	20,245

BRAZOS COUNTY HEALTH DISTRICT STATEMENT OF CHANGE IN NET POSITION FIDUCIARY FUNDS For the Year Ended Sontember 20, 2017

For the Year Ended September 30, 2017

ADDITIONS	OPEB Trust Fund		
Contributions:			
Employer	\$	20,000	
Total Contributions:		20,000	
Investment Earnings:			
Interest		61	
Net Increase in the Fair Value of Investments		194	
Total Additions:	-	255	
Total Additions.		235	
DEDUCTIONS			
Administrative expenses		10	
Total Deductions:		10	
Change in net position		20,245	
Net position - beginning		-	
Net position - Ending		20,245	

BRAZOS COUNTY HEALTH DISTRICT NOTES TO THE BASIC FINANCIAL STATEMENTS



BRAZOS COUNTY HEALTH DISTRICT NOTES TO THE BASIC FINANCIAL STATEMENTS SEPTEMBER 30, 2017

NOTE 1 - SUMMARY OF SIGNIFICANT ACCOUNTING POLICIES

The accounting policies of the Brazos County Health District ("the Department") have been prepared in conformity with accounting principles generally accepted in the United States of America ("GAAP") for local government units. The Governmental Accounting Standards Board ("GASB") is the accepted standard setting body for establishing governmental accounting and financial reporting principles. The most significant accounting and reporting policies of the Department are described in the following notes to the financial statements.

A. <u>Reporting Entity</u>

The Department was organized in 1939 and since August 31, 1984, has operated as a Public Health District as provided in the Local Public Health Reorganization Act ("the Act"). It operates under the name of Brazos County Health District. The member entities are Brazos County, the City of Bryan, and the City of College Station. The Act requires it to provide at least the following services:

- 1. Personal health promotion and maintenance;
- 2. Infectious disease control and prevention;
- 3. Environmental and consumer health programs for the enforcement of health and safety laws related to food, water, waste control, general sanitation and vector control;
- 4. Public health education and information;
- 5. Laboratory testing services;
- 6. Administrative oversight and control.

Certain grants received by the Department have additional specific requirements as to the services required.

Six appointed representatives, known as the Brazos County Board of Health ("the Board") govern the Department. Two representatives are provided from each member entity. The director of the Department serves as an ex-officio non-voting member.

The Department reports only on its own activities. There are no other activities over which it has the ability to exercise significant oversight responsibility that the Governmental Accounting Standards Board requires be included in its financial reporting.

For financial reporting purposes, GASB Statement No.14 (The Financial Reporting Entity) as amended by GASB Statement No. 61 defines the reporting entity as the primary government and its component units. The Department is the primary government. The

NOTE 1 - SUMMARY OF SIGNIFICANT ACCOUNTING POLICIES continued

continued

A. <u>Reporting Entity</u>

financial statements include all funds and account groups for which the Board is financially accountable. There are no entities that meet the criteria as a component unit of the Department.

B. Government-wide Financial Statements

Government-wide financial statements consist of the Statement of Net Position and the Statement of Activities. These statements report information on all of the non-fiduciary activities of the primary government. Governmental activities are supported by contributions from Brazos County, City of Bryan, City of College Station, grants awarded by the Texas Department of State Health Services (DSHS), revenues received from the Texas Health and Human Services Commission for the Medicaid transformation waiver programs and charges for services.

The government-wide financial statements are prepared using the economic resources measurement focus and the accrual basis of accounting. Under this measurement focus, revenues are recorded when earned and expenses are recorded at the time liabilities are incurred, regardless of the timing of cash flows. Grants and similar items are recognized as revenue as soon as all eligibility requirements imposed by the provider have been met.

C. <u>Fund Level Financial Statements</u>

All governmental funds use the modified accrual basis of accounting. Under the modified accrual basis of accounting, revenues are recognized when susceptible to accrual (i.e., when they become both measurable and available). "Measurable" means the amount of the transaction can be determined and "available" means collectible within the current period or soon enough thereafter to be used to pay liabilities of the current period. The Department considers revenues as available if they are collected within 60 days after year-end. Expenditures are recorded when the related fund liability is incurred. Expenditures related to compensated absences and claims and judgments are recorded only when payment is due.

Grants and entitlement revenues are susceptible to accrual. Encumbrances are used during the year and all outstanding encumbrances lapse at the end of each fiscal year. All governmental funds are reported using the current financial resources measurement focus. This means that only current assets and current liabilities are generally included on their balance sheets. Their reported fund balance (net current assets) is considered a measure of "available spendable resources." Governmental fund operating statements present increases (revenues and other financing sources) and decreases (expenditures and other financing uses) in net current assets. Accordingly, they are said to present a summary of sources and uses of "available spendable resources" during a period.

The fiduciary funds are used to account for assets held by a governmental entity for other parties (either as a trustee or as an agent) and cannot be used to finance the governmental entity's own operating programs. They are accounted for using the accrual basis of accounting. These funds are not included in the government-wide statement of net position.

NOTE 1 - SUMMARY OF SIGNIFICANT ACCOUNTING POLICIES

continued

C. <u>Fund Level Financial Statements</u>

The Department's accounts are organized on the basis of two funds, which is considered to be a separate accounting entity. The operations of the fund are accounted for by providing a separate set of self-balancing accounts, which are comprised of the fund's assets, liabilities, fund equity, revenues and expenditures or expenses. The Department reports the following funds:

<u>General Fund</u> - The General fund is the general operating fund of the Department. It is used to account for all financial resources. This fund includes all the available operating revenues and available grant funding. The fund accumulates reserves for future capital improvements and unforeseen catastrophic events.

<u>Fiduciary Fund</u> – The Fiduciary Fund is the Other Postemployment Benefit (OPEB) trust fund. The OPEB trust fund is used to account for resources held in trust for employees and their beneficiaries based on the other postemployment benefit arrangements.

D. <u>Implementation of New Standards</u>

In fiscal year 2017, the Department evaluated and implemented the following new standards:

GASB Statement No. 78, "Pensions Provided through Certain Multiple-Employer Defined Benefit Pension Plans", amends the scope and applicability of Statement 68 to exclude pension provided to employees of state or local governmental employers through certain multiple-employer defined benefit pension plans. It was determined that GASB 78 did not have an impact on the Department's financial statements for the year ended September 30, 2017.

GASB Statement No. 80, "Blending Requirements for Certain Component Units", establishes an additional blending requirement for the financial statement presentation of component units. It was determined that GASB 80 did not have an impact on the Department's financial statements for the year ended September 30, 2017.

GASB Statement No. 81, "Irrevocable Split-Interest Agreements", improves accounting and financial reporting by establishing recognition and measurement requirements for irrevocable split-interest agreements. Implementation of GASB 81 did not have a significant impact on the Department's financial statements for the year ended September 30, 2017.

GASB Statement No. 82, "Pension Issues", improves consistency in the application of pension accounting and financial reporting requirements by addressing certain issues that have been raised with respect to Statements No. 67, No. 68, and No. 73.

E. Cash and Cash Equivalents and Investments

The Department defines all cash, money market accounts, and certificates of deposit that have an original maturity date of ninety days or less as cash or cash equivalents. Cash and

NOTE 1 - SUMMARY OF SIGNIFICANT ACCOUNTING POLICIES continued

E. <u>Cash and Cash Equivalents and Investments</u>

cash equivalents are short term; liquid investments that may be converted to cash (see Note 3). The Department uses a pool method (in conjunction with Brazos County) to account for cash and cash equivalents. Equity in cash and cash equivalents and interest income from the cash pool is allocated to the participating funds on a monthly basis. The amount of the allocation is determined by calculating a ratio of each fund's equity in the pool to the total pool.

All Department funds must be on deposit with the Brazos County depository. The Board may instruct the Director to invest funds as provided by law. Investments are stated at fair value. At the end of the fiscal year, the Department did not have any invested funds.

F. <u>Capital Assets</u>

Capital assets include leasehold improvements, vehicles, machinery, furniture, equipment, and other systems that are used in operations and benefit more than a single fiscal period. Capital assets are defined by the Department as assets with an initial, individual cost of more than \$5,000 and an estimated useful life in excess of one year. Building improvements with an estimated cost to exceed \$100,000 are capitalized.

When capital assets are purchased, they are capitalized and depreciated in the governmentwide financial statements. Capital assets are recorded as expenditures of the current period in the governmental fund financial statements.

Capital assets are valued at cost where historical records are available and at an estimated historical cost where no records exist. Donated capital assets are valued at their estimated fair market value on the date received.

Improvements to capital assets that materially extend the life of the asset or add to the value are capitalized. Other repairs and normal maintenance are not capitalized. Capital assets are depreciated over the useful lives of the assets or classes of assets on a straight-line basis as follows:

Buildings and improvements	20 - 40 years
Machinery and equipment	3 - 10 years
Leasehold improvements	5 years or term of the lease

G. Deferred Inflows/Outflows of Resources

In addition to assets, the statement of financial position and/or balance sheet will sometimes report a separate section for deferred outflows of resources. This separate financial statement element, deferred outflows of resources, represents a consumption of net position that applies to a future period(s) and so will not be recognized as an outflow of resources (expense/expenditure) until then. The Department has the following items that qualify for reporting in this category.

NOTE 1 - SUMMARY OF SIGNIFICANT ACCOUNTING POLICIES con

G. Deferred Inflows/Outflows of Resources

• Difference between projected and actual earnings on pension plan – This difference is

deferred and amortized over a closed five year period.

- Changes of assumptions about future economic or demographic factors or of other inputs This difference is deferred and amortized over a closed five year period.
- Change in pension allocated share This change results from the disaggregation of the aggregated County results. It is deferred and recognized over a closed five year period.
- Pension contributions after the measurement date These contributions are deferred and recognized in the following fiscal year.

In addition to liabilities, the statement of financial position and/or balance sheet will sometimes report a separate section for deferred inflows of resources. This separate financial statement element, deferred inflows of resources, represents an acquisition of net position that applies to a future period and so will not be recognized as an inflow of resources (revenue) until that time. The Department has the following item that qualifies for reporting in this category.

• Difference between expected and actual pension experience – This difference is deferred and recognized over the estimated average remaining lives of all members determined as of the measurement date.

H. <u>Compensated Absences</u>

All non-exempt employees, except temporary employees, may earn compensatory time based on the FLSA regulations. Compensatory time earned during the fiscal year must be used by the last pay period in September of each fiscal year so that no liability is accrued at year-end.

All employees, except temporary employees, are granted vacation benefits in varying annual amounts up to a maximum allowable accumulation of 240 hours per year. Sick leave benefits are earned by all employees, except temporary employees, at a rate up to 12 days per year and may be accumulated without limit. Sick leave benefits are recognized as they are used by the employees. In the event of termination, an employee is entitled to receive accumulated vacation pay but not the accumulated sick leave pay.

Policy provides that only half of the vacation hours accumulated from the previous year can be carried over but must be used first in the current year. The liability for accrued vacation pay is calculated at the end of the fiscal year and reported as "liabilities for compensated absences," a current liability in the Department's government-wide financial statements due to the fact that the accumulated vacation has an average maturity of less than one year.

I. <u>Pensions</u>

For purposes of measuring 1) the net pension liability, 2) pension related deferred inflows/outflows of resources, and 3) pension expense, Department specific information about its fiduciary net position in the Texas County and District Retirement System

continued

continued

I. <u>Pensions</u>

continued

("TCDRS") and additions to/deductions from the Departments fiduciary net position have been determined on the same basis as they are reported by TCDRS, administrator of the statewide agent multiple-employer pension plan system. For this purpose, plan contributions are recognized in the period that compensation is reported for the employee, which is when contributions are legally due. Benefit payments (including refunds of employee contributions) are recognized when due and payable in accordance with the benefit terms. Investments are reported at fair value. Information regarding the County's total pension liability can be obtained from TCDRS through a report prepared for the County by TCDRS consulting actuary, Milliman, Inc., in compliance with Governmental Accounting Standards Board (GASB) Statement No. 68, Accounting and Financial Reporting for Pensions.

J. Fund Balances and Net Position

Fund Balance Classifications

The Brazos County Board of Health meets on a regular basis to manage and review cash financial activities and to ensure compliance with the established policies. It is the Department's policy to fund current expenditures with current revenues. The Department strives to maintain a diversified and stable revenue stream to protect the Department from problematic fluctuations in any single revenue source and provide stability to the ongoing services. The Department's highest level of decision-making authority resides in its Board of Health. The Board can commit and assign amounts as needed for specific purposes. It usually requires a special meeting or a resolution for the change in committed fund balance arrangements. The Department's unassigned fund balance will be maintained to provide the department with sufficient working capital and a margin of safety to address local and regional emergencies without borrowing.

Under GASB 54, fund balances are required to be reported according to the following classifications:

<u>Nonspendable fund balance</u> – Includes amounts that cannot be spent because they are either not in spendable form, or, for legal or contractual reasons, must be kept intact. This classification includes inventories, prepaid amounts, assets held for sale, and long-term receivables.

<u>Restricted fund balance</u> – Constraints placed on the use of these resources are either externally imposed by creditors (such as through debt covenants), grantors, contributors or other governments; or are imposed by law (through constitutional provisions or enabling legislation).

<u>Committed fund balance</u> – Amounts that can only be used for specific purposes because of a formal action (resolution or ordinance) by the government's highest level of decision-making authority.

<u>Assigned fund balance</u> – Amounts that are constrained by the Department's intent to be used for specific purposes, but that do not meet the criteria to be classified as restricted or committed. Such intent should be expressed by the Board of Health, or by an official to whom that authority has been given. Assignments made by the Board of Health or

NOTE 1 - SUMMARY OF SIGNIFICANT ACCOUNTING POLICIES

continued

J. <u>Fund Balances and Net Position</u>

delegated official can occur during the budget process or throughout the year in the normal course of business. Constraints on the use of the assigned amounts can be removed with no formal action.

<u>Unassigned fund balance</u> – This is the residual classification of the General Fund. Only the General Fund reports a positive unassigned fund balance. Other governmental funds might report a negative balance in this classification, as the result of overspending for specific purposes for which amount had been restricted, committed or assigned.

The Department currently uses the classifications of unassigned and nonspendable fund balance; however the Board may authorize amounts to be assigned for specific purposes at some future time. It is also authorized to commit amounts for specific purposes. The Board has set a policy to maintain a minimum fund balance of 25% of budgeted expenditures including all in-kind.

Net Position Classifications

The government-wide financial statements utilize a net position presentation. Net position represents the difference between all other elements in a statement of financial position and should be displayed in the components: net investment in capital assets; restricted; and unrestricted.

<u>Net Investment in Capital Assets</u> – This component represents capital assets, net of accumulated depreciation.

<u>Restricted</u> – The restricted net position represents the difference between (1) non-capital assets which are restricted and (2) related liabilities. Noncapital assets are considered restricted only if the limitation is externally enforceable. Externally enforceable limitations result from constraints imposed by:

- Parties outside the government (grantors, donors, other governments);
- Constitutional provisions; or
- Enabling legislation (legislation that raises resources from external parties subject to a legally enforceable requirement that those resources "be used only for the specific purpose stipulated in the legislation").

<u>Unrestricted</u> - Any portion of net position not already classified as either net investment in capital assets or restricted is automatically classified as unrestricted.

NOTE 2 - BUDGETARY LEGAL COMPLIANCE

Appropriations for total budget cannot exceed total resources, as forecasted by the Director of the Department, which will be available for the year. This is the legal level of control for the Department's budget. Expenditures may not exceed budgeted appropriations at the fund level. Administrative control is maintained through the establishment of more detailed lineitem budgets. Amendments increasing budget appropriations are restricted to those for "emergency expenditures, in case of grave public necessity, to meet unusual and unforeseen

NOTE 2 - BUDGETARY LEGAL COMPLIANCE

conditions that could not, by reasonably diligent thought and attention, have been included in the original budget."

The Department establishes a budget for its General Fund. The budget is established on a classified basis. This report details compliance at the classified level. The Director monitors the budget at the required level of legal compliance and will not approve requisitions, purchase orders, or invoices unless appropriated funds are available within the departmental classification.

The budget for the General Fund is legally adopted on a basis consistent with GAAP (modified accrual basis). The Department employs an encumbrance accounting system as a method of accomplishing budgetary control. At year-end, open encumbrances are closed. The Department is required to re-appropriate the funds within the following year's budget.

The Board must approve the original budget appropriations and subsequent amendments and adjustments. The Director is required to monitor the expenditures in comparison to that which has been appropriated.

The following schedule details the changes in the original budget appropriations for the General Fund:

		Original	~	_		
	Budgeted		Supplemental		Original	
Classification	Ex	penditures	Appr	opriations	Α	s Amended
Salary and wages	\$	1,764,250	\$	3,335	\$	1,767,585
Employee benefits		845,507		(3,335)		842,172
Departmental support		236,018		(2,800)		233,218
Repairs and maintenance		34,780		4,300		39,080
Minor acquisitions		53,036		(1,496)		51,540
Contract services		119,700		576		120,276
Professional services		113,556		(500)		113,056
Community contracts		100,000		-		100,000
Capital outlay		67,000		(80)		66,920
TOTALS	\$	3,333,847	\$	-	\$	3,333,847

ORIGINAL BUDGET AS AMENDED

continued

NOTE 2 - BUDGETARY LEGAL COMPLIANCE

In addition to the budget for internally generated funds, the Board also approves the anticipated support provided to the Department by member entities and DSHS during the fiscal year. Accordingly, the Department provides free services to member entities, state agencies, and indigents. In-Kind contributions received are included in the financial statements based on values provided by the contributing entities as follows:

		Original				
]	Budgeted	Supple	emental		Original
Classification	Ex	penditures	Approj	priations	A	s Amended
Salary and wages	\$	389,723	\$	-	\$	389,723
Departmental support		509,705		-		509,705
Professional services		13,000		-		13,000
Facility & equipment rental		191,381		-		191,381
TOTALS	\$	1,103,809	\$	-	\$	1,103,809

IN-KIND BUDGETARY SUPPORT SCHEDULE

The In-Kind support provided to the Department by its member entities and DSHS during the fiscal year is included in the actual expenditures in the Statement of Revenues, Expenditures and Changes in Fund Balance – Governmental Fund. The actual support can be broken down as follows:

		Brazos		College				
		County	Bryan	Station	Station DSHS		HHSC	Total
Monetary	\$	326,500	\$ 326,500	\$326,500	\$	545,137	\$ 7,080	\$1,531,717
In-Kind								
Salary and wages		749,934	-	-		-	-	749,934
Departmental support		46,660	-	-		576,530	-	623,190
Professional services		12,501	-	-		-	-	12,501
Facility		186,881	-	4,500		-	-	191,381
Subtotal In-Kind		995,976	-	4,500		576,530	-	1,577,006
TOTALS	\$ 1	1,322,476	\$ 326,500	\$331,000	\$	1,121,667	\$ 7,080	\$3,108,723

The Department received \$576,530 in immunization and pharmacy supplies from DSHS for the year. This amount is \$118,950 more than originally budgeted for 2017.

NOTE 3 – CASH, CASH EQUIVALENTS AND INVESTMENTS

A. <u>Cash and Cash Equivalents</u>

Chapter 2257 of the Texas Government Code, also known as the Public Funds Collateral Act, provides guidelines for the amount of collateral that is required to secure the deposit of public funds. It requires that the deposit of public funds be collateralized in an amount not less than the total deposit, reduced by the amount of the Federal Depository insurance (FDIC) available.

The Department deposits all funds received with the Brazos County Treasurer's office. The Department, through an Inter-Local Agreement with Brazos County follows the same depository agreement used by Brazos County.

The Brazos County depository agreement with BB&T requires collateralization with a fair market value of at least 110% of County funds in excess of \$250,000 on deposit in the bank. At September 30, 2017, the carrying amounts of the Department's deposits were \$1,011,568 reported as "Cash and Cash Equivalents" on the balance sheet.

The Department is authorized (by the Texas Public Funds Investment Act, Texas Civil Statutes, and Article 842a-2, as amended) to purchase, sell, and invest its funds and funds under its control. At September 30, 2017, all Department funds were deposited in the County depository and are reflected on the financial statements as cash.

B. Investments of OPEB Trust Fund

During the budget process for fiscal year 2017, the Board approved contributing into the County's OPEB Trust Fund to partially fund the Department's OPEB plan. The County created a board of trustees comprised of the current members of the Brazos County Commissioners' Court. The County also appointed an OPEB Investment Plan Committee to oversee certain policies and procedures related to the operation and administration of the Trust. All OPEB Trust investments will be held by its trustee, US Bank. The trustee is contracted to manage the portfolio in accordance with the trust documents as approved by the Commissioners' Court. The investment policy statement mandates a diversified portfolio in growth assets and income assets. The funds contributed by the Department are accounted for separately from the County as well as the earnings.

NOTE 4 – CAPITAL ASSETS

Capital asset activity for the year ended September 30, 2017 was as follows:

	Balance at October 1, 2016	Additions	Deletions		Balance at ptember 30, 2017
Governmental activities:					
Capital assets, being depreciated:					
Leasehold improvements	\$ 846,563	\$ -	\$	- \$	846,563
Building	48,000	-		-	48,000
Machinery and equipment	672,921	59,968		-	732,889
Total capital assets being depreciated	1,567,484	59,968		-	1,627,452
Less accumulated depreciation for:					
Leasehold improvements	(846,563)	-		-	(846,563)
Building	(21,600)	(2,400)		-	(24,000)
Machinery and equipment	(448,105)	(34,505)		-	(482,610)
Total accumulated depreciation	(1,316,268)	(36,905)		-	(1,353,173)
Total capital assets, being depreciated, net	\$ 251,216	\$ 23,063	\$	- \$	274,279

Depreciation expense was charged to functions/programs as follows:

Governmental activities:	
Administration	\$ 3,321
Environmental	10,155
Bioterrorism Preparedness	15,679
Bioterrorism Discretionary	7,750
Total depreciation expense – governmental activities	\$36,905

NOTE 5 - OPERATING LEASES

The Department has two operating leases currently in force that are not formal. The leases have no minimum annual lease requirement and are for office space. The leases are provided (in-kind) by District members: Brazos County, Texas, a facility with a fair market annual lease value of \$186,881; and the City of College Station, clinic office space with an annual lease value of \$4,500.

NOTE 6 – COMPENSATED ABSENCES

The cost of the Department's liability for compensated absences is calculated at the end of the fiscal year based on the employee's pay rate and the accumulated vacation hours earned but not taken. It is reported as a current liability in the financial statements due to the fact that the average maturity of the liability is less than one year.

NOTE 6 – COMPENSATED ABSENCES

continued

The amount of compensated absences due within one year of the date of the Statement of Net Position of fiscal year 2017 is \$69,138. Changes in compensated absences in the governmental activities for the year ended September 30, 2017 were as follows:

	Balance at				Balance at
	October 1,				September
	2016	Earned	Т	aken/Paid	30, 2017
Governmental Activities	\$ 68,934	\$ 107,895	\$	(107,691)	\$ 69,138
Total	\$ 68,934	\$ 107,895	\$	(107,691)	\$ 69,138

NOTE 7 – RISK MANAGEMENT

The Department participates in a workers' compensation pool administered by the Texas Association of Counties along with Brazos County. The Texas Association of Counties handles claims adjusting and related administrative services for the program. Premiums are evaluated annually by position class code at actuarially determined rates. The County's workers' compensation program provides medical and indemnity payments as required by law for on-the-job related injuries and is accounted for by the use of departmental expenditures, based on a percentage of payroll.

The pool that the County and the Department participate in has reinsurance coverage for excess workers' compensation and employer's liability. The Department does not recognize any liability for outstanding losses for incurred but not reported claims. The Texas Association of Counties assumes this responsibility.

Brazos County has established a Health and Life Insurance Internal Service Fund to account for the costs associated with various health related insurance programs. The Department participates with the County through an Inter-Local Agreement. The Internal Service Fund of the County collects the premium payments from the County, the Department, the employee, and the retiree. The fund pays all claims and administrative fees. The Internal Service Fund has purchased reinsurance that provides a \$100,000 stop loss on an individual claim, and an aggregate at \$60,000 after the initial individual claim has reached the \$100,000. Funds are available to pay claims and have been reserved for such purpose.

The members of the Board are aware that the Department has risk of loss exposure to liability and accidental loss of real and personal property as well as human resources. Department operations involve a variety of high-risk activities. Management has been assigned the responsibility to identify, evaluate, and manage risk in an effort to reduce the liability and accidental loss of property and human services.

The Department practices risk management activities to include the purchase of insurance for general liability and liability from property damage claims. Vehicle liability is provided by Brazos County. In addition, the property insurance, errors and omissions, and professional liability coverage carried by Brazos County support the Department. The Department supplements this coverage with crime and fidelity coverage. Any liability that arises from

NOTE 7 – RISK MANAGEMENT

the operation of motorized equipment will be considered to fall within the confines of the Texas Tort Claims Act, and thereby limit the Department's exposure. At September 30, 2017, all claims against the Department had been paid or accrued for payment, or the Department's underwriter had accepted responsibility for the claim.

The Department has not made any significant reductions in insurance coverage from the previous fiscal year. No settlements exceeded insurance coverage for the past three fiscal years.

NOTE 8 - PENSION PLAN

Plan Description

The Department, through participation with Brazos County provides retirement, disability, and death benefits for all of its full-time employees through a nontraditional defined benefit pension plan in the statewide Texas County and District Retirement System (TCDRS or System). The Board of Trustees of the System is responsible for the administration of the statewide agent multiple-employer system consisting of over 500 nontraditional defined benefit pension plans. TCDRS in the aggregate issues a comprehensive annual financial report (CAFR) on a calendar year basis. To obtain a copy send a written request for the CAFR to the TCDRS Board of Trustees at P. O. Box 2034, Austin, Texas 78768-2034.

Benefits Provided

The Commissioners' Court of Brazos County adopts the plan provisions, within the options available in the Texas State statutes governing TCDRS (TCDRS Act). Members can retire at ages 60 and above with 8 or more years of service or with 30 years of service regardless of age or when the sum of their age and years of service equals 75 or more. Members are vested after 8 years of service but accumulated contributions must be left in the plan. Retirement benefits are based on the members' final account balance and employer matching. Current employer matching is 225%. Members who withdraw their personal contributions in a lump sum are not entitled to any employer matching. Disability retirement benefits are determined in the same manner as retirement benefits. Death benefits are available to the beneficiaries of the members with four or more years of service. Cost-of-living adjustments to each employee's retirement allowance subsequent to the employee's retirement date are at the discretion of the County Commissioners' Court.

Benefit amounts are determined by the sum of the employee's contributions to the plan, with interest, and Department-financed monetary credits. The governing body of Brazos County, within the actuarial constraints imposed by the TCDRS Act, adopts the level of these monetary credits. Therefore, the resulting benefits can be expected to be adequately financed by the Department's commitment to contribute. At retirement, death, or disability the benefit is calculated by converting the sum of the employee's accumulated contributions and the Department-financed monetary credits to a monthly annuity using annuity purchase rates prescribed by the TCDRS.

NOTE 8 - PENSION PLAN

Employees Covered by Benefit Terms

At September 30, 2017, the following employees were covered by the benefit terms:

Inactive employees or beneficiaries currently receiving benefits	9
Inactive employees entitled to but not yet receiving benefits	11
Active employees	33
	53

Contributions

Brazos County and the Department have elected the annually determined contribution rate (ADCR) plan provisions of the TCDRS Act. The Plan is funded by monthly contributions from both employee members and the employer based on the covered payroll of the employee members. Under the TCDRS Act, the contribution rate of the employer is actuarially determined annually. The actuarially determined rate is the estimated amount necessary to finance the costs of benefits earned by employees during the year, with an additional amount to finance any unfunded accrued liability.

The Department is required to contribute the difference between the actuarially determined rate and the contribution rate of employees. Brazos County and the Department contributed using the actuarially determined rate of 14.00% for fiscal year 2017 and is anticipated to increase to 14.25% for 2018. The employee's member contribution rate remained at 7.00% for 2017. Contributions to the pension plan from the Department were \$234,975 for the year ended September 30, 2017.

Net Pension Liability

The Department's net pension liability was measured as of December 31, 2016, and the total pension liability used to calculate the net pension liability was determined by an actuarial valuation as of that date.

Actuarial Assumptions

The total pension liability in the December 31, 2016 actuarial valuation was determined using the following actuarial assumptions, applied to all periods included in the measurement:

Inflation	3.0 percent
Salary increases	3.5 percent, including inflation
Investment rate of return	8.1 percent

In the 2016 actuarial valuation, assumed life expectancies were adjusted as a result of adopting a new projection scale (110% of the MP-2014 Ultimate Scale) for 2014 and later. Previously Scale AA had been used.

All other actuarial assumptions used in the December 31, 2016, valuation were based on the

Net Pension Liability

results of an actuarial experience study for the period January 1, 2009 – December 31, 2012, except where required to be different by GASB 68.

Long-term expected rate of return on TCDRS assets is determined by adding expected inflation to expected long-term real returns, and reflecting expected volatility and correlation. The building-block method allows the development of the best-estimate ranges of expected future real rates of return (expected returns, net of pension plan investment expense and inflation) for each major asset class. These ranges are combined to produce the long-term expected rate of return by weighting the expected future real rates of return by the target asset allocation percentage and by adding expected inflation. The target allocation and best estimate of geometric real rates of return for each major asset class are summarized in the following table:

		Geometric Real Rate of Return
Asset Class	Target Allocation (1)	(Expected - Inflation) (2)
US Equities	13.50%	4.70%
Private Equity	16.00%	7.70%
Global Equities	1.50%	5.00%
International Equities - Developed Markets	10.00%	4.70%
International Equities - Emerging Markets	7.00%	5.70%
Investment-Grade Bonds	3.00%	0.60%
High-Yield Bonds	3.00%	3.70%
Opportunistic Credit	2.00%	3.83%
Direct Lending	10.00%	8.15%
Distressed Debt	3.00%	6.70%
REIT Equities	2.00%	3.85%
Master Limited Partnerships (MLPs)	3.00%	5.60%
Private Real Estate Partnerships	6.00%	7.20%
Hedge Funds	20.00%	3.85%
	100.00%	=

(1) Target asset allocation adopted at the April 2017 TCDRS Board meeting.

(2) Geometric real rates of return equal the expected return minus the assumed inflation rate of 2.0%, per Cliffwater's 2017 capital market assumptions.

Discount Rate

The discount rate used to measure the total pension liability was 8.10 percent. The projection of cash flows used to determine the discount rate assumed that employee contributions will be made at the current contribution rate and that Department contributions will be made at rates equal to the difference between actuarially determined contribution rates and the employee rate. Based on those assumptions, the pension plan's fiduciary net position was projected to be available to make all projected future benefit payments of current active and inactive employees. Therefore, the long-term expected rate of return on pension plan

continued

continued

Net Pension Liability

investments was applied to all periods of projected benefit payments to determine the total pension liability.

	Increase (Decrease)						
		al Pension iability (a)		Fiduciary Net Position (b)	Liab	et Pension lity / (Asset) (a) – (b)	
Balances as of December 31, 2015	\$	7,109,113	\$	5,938,595	\$	1,170,518	
Changes for the year:							
Service cost		239,918		-		239,918	
Interest on total pension liability		614,986		-		614,986	
Effect of plan changes		-		-		-	
Effect of economic/demographic gains or losses		19,157		-		19,157	
Effect of assumptions changes or inputs		-		-		-	
Refund of contributions		(16,561)		(16,561)		-	
Benefit payments		(280,989)		(280,989)		-	
Change in pension allocated share		-		(30,013)		30,013	
Administrative expenses		-		(5,165)		5,165	
Member contributions		-		113,496		(113,496)	
Net investment income		-		474,795		(474,795)	
Employer contributions		-		265,863		(265,863)	
Other		-		11,498		(11,498)	
Net Changes		576,511		532,924		43,587	
Balances as of December 31, 2016	\$	7,685,624	\$	6,471,519	\$	1,214,105	

Changes in Net Pension Liability / (Asset)

Sensitivity of the Net Pension Liability to Changes in the Discount Rate

The following presents the net pension liability of the Department, calculated using the discount rate of 8.10 percent, as well as what the Department's net pension liability would be if it were calculated using a discount rate that is 1-percent-point lower (7.10 percent) or 1-percent-point higher (9.10 percent) than the current rate:

	1%	Current	1%
	Decrease	Discount	Increase
	7.10%	Rate (8.10%)	9.10%
Department's net pension liability / (asset)	2,337,780	1,214,105	285,227

continued

continued

NOTE 8 – PENSION PLAN

<u>Pension Expense and Deferred Outflows of Resources and Deferred Inflows of Resources Related to Pensions</u>

For the year ended September 30, 2017, the Department recognized pension expense of \$357,577. At September 30, 2017, the Department reported deferred outflows of resources and deferred inflows of resources related to pensions from the following sources:

	Deferred Outflows of Resources		 red Inflows esources
Differences between expected and actual experience	\$	-	\$ 52,195
Difference between projected and actual earnings on pension plan			
investments		442,461	
Change in assumptions or other inputs		46,992	-
Change in pension allocated share		-	1,831
Pension contributions made after the measurement date		181,533	-
Changes in Economic/Demographic Gain		15,326	 -
Total	\$	686,312	\$ 54,026

Amounts reported as deferred outflows of resources and deferred inflows of resources related to pensions, excluding contributions made subsequent to the measurement date, will be recognized in pension expense as follows:

Year ended September 30,	
2017	\$ 151,704
2018	\$ 151,705
2019	\$ 138,438
2020	\$ 8,906
Thereafter	-

NOTE 9 – OTHER POST EMPLOYMENT BENEFITS (OPEB)

Post Employment Benefits

The Department provides health care benefits as required by the Federal government under the Consolidated Omnibus Budget Reconciliation Act of 1985 ("COBRA"). COBRA requires employers that sponsor group health plans to provide continuation of group coverage to terminated employees and their dependents in circumstances where coverage would normally end. The election to be covered is at the request of the employee. The employee is then required to pay the premium costs for themselves and their dependents. Expenditures are recognized as claims are submitted. COBRA participants are reimbursed at the same levels as active employees. At September 30, 2017, the Department had been fully reimbursed for costs related to COBRA participants.

Post Employment Benefits

The Department participates in the Brazos County Health and Life Insurance Program and the Texas County and District Retirement System. The policies for these programs are determined by the Brazos County Commissioners' Court in accordance with Texas Local Government Code section 157.101. In conjunction with Brazos County, Texas, the Department began offering post-retirement health care benefits to certain retirees. Department policy allows employees to become eligible for post-retirement health care benefits after meeting the service and retirement age requirements of the retirement plan. The post-retirement healthcare benefits include medical, dental and drug care benefits, all of which are provided through the self-insured healthcare plan. The benefit levels are the same as those afforded to active employees.

As of January 1, 2016, Membership consisted of:	
Retirees and Beneficiaries Receiving Benefits	4
Active Employees	29
Total	33
-	

Funding Policy

The Department follows the County, which uses the Health and Life Insurance Internal Service fund to liquidate the post-retirement benefit obligation. Local Government Code Section 157.102 assigns to Commissioners' Court the authority to establish and amend contribution requirements of the plan members and the participating employers. The eligible retirees who retired prior to January 1, 2000 may pay a fixed premium amount to maintain coverage through the Department's healthcare plan. Eligible retirees who were hired before August 30, 2011 and with eight or more years of cumulative service with the Department upon retirement are entitled to the Department's subsidy and may pay the employee portion of the premium only to maintain coverage. Eligible retirees who were hired before August 30, 2011 but have less than eight years of cumulative service with the Department at retirement must pay the full premium to maintain coverage. Employees hired on or after August 30, 2011 must pay the full premiums to maintain coverage regardless of the years of service. Upon a retiree reaching 65 years of age, the Department's healthcare plan becomes secondary to Medicare automatically.

The Department established an OPEB Trust Fund to partially fund its OPEB Plan in 2017. The Department contributed \$23,114 in total towards its OPEB obligation for the year ended September 30, 2017, including \$20,000 to the OPEB Trust.

The Department's annual OPEB cost is calculated based on the annual required contribution of the employer (ARC), an amount actuarially determined in accordance with the parameters of GASB Statement 45. The ARC represents a level of funding that, if paid on an ongoing basis, is projected to cover normal cost each year and to amortize any unfunded actuarial liabilities over a period not to exceed thirty years.

continued

continued

continued

Annual OPEB Costs and Net OPEB Obligation

The Department's annual OPEB cost, the percentage of annual OPEB cost contributed to the plan, and the net OPEB obligation for the fiscal year ended September 30, 2017 were as follows:

Annual required contribution	\$ 372,978
Add interest on net OPEB obligation	89,954
Less adjustment to annual required contribution	(87,630)
Annual OPEB cost	375,302
Less estimated contributions made	(23,114)
Change in net OPEB obligation	352,188
Net OPEB obligation beginning of the year	2,248,846
Net OPEB obligation end of the year	\$ 2,601,034

The Department's annual OPEB cost, the percentage of annual OPEB cost contributed to the plan, and the net OPEB obligation for September 30, 2017 and the preceding two fiscal years were as follows:

			Percentage of				
	А	nnual OPEB	Employer Annual OPEB Cost Net Ending OPEB				
Fiscal Year Ended		Cost	C	ontribution	Contributed		Obligation
9/30/2015	\$	251,587	\$	43,234	17.2%	\$	1,917,551
9/30/2016	\$	364,096	\$	32,801	9.0%	\$	2,248,846
9/30/2017	\$	375,302	\$	23,114	6.2%	\$	2,601,034

Investment Policy

It is the policy of the County's OPEB Trust, which the Department contributed, to pursue an investment strategy that reduces risk through the prudent diversification of the portfolio across a broad selection of distinct asset classes. The OPEB Trust investment policy discourages the use of cash equivalents, except for liquidity purposes, and aims to refrain from dramatically shifting asset class allocations over short time spans. The following was the asset allocation illustrated in the adopted policy as of September 27, 2017:

Asset Classes	Target Allocation
Growth Assets	
Domestic Equity	39%
International Equity	21%
Income Assets	
Fixed Income	40%
Total	100%

NOTE 9 – OTHER POST EMPLOYMENT BENEFITS (OPEB)

continued

Funded Status and Funding Progress

The funded status of the plan as of January 1, 2016 (most recent actuarial valuation) was as follows:

Actuarial value of assets	-
Actuarial accrued liability (AAL)	3,754,103
Unfunded actuarial accrued liability (UAAL)	3,754,103
Funded ratio (actuarial value of plan assets /AAL)	0%
Covered payroll (active plan members)	1,370,780
UAAL as percentage of covered payroll	273.9%

Under the reporting parameters, the Department's post-retirement healthcare plan is 0.0% funded with an estimated actuarial accrued liability exceeding actuarial assets by \$3,754,103 at January 1, 2016. The ratio of the unfunded actuarial accrued liability to annual covered payroll is 273.9%.

Actuarial Methods and Assumptions

The Projected Unit Credit actuarial cost method is used to calculate the annual required contribution of the employer (ARC) for the County's post-retirement healthcare plan. Using the plan benefits, the present health premiums and a set of actuarial assumptions, the anticipated future payments are projected. The projected unit credit method then provides for a systematic recognition of the cost of these anticipated payments. The annual ARC is computed to cover the cost of benefits being earned by covered members as well as to amortize a portion of the unfunded accrued liability.

Projections of benefits are based on the plan as understood by the Department and include the types of benefits in force at the valuation date and the pattern of sharing benefit costs between the Department and its employees to that point. Actuarial calculations reflect a long-term perspective and employ methods and assumptions that are designed to reduce short-term volatility in actuarial accrued liabilities and the actuarial value of assets. Significant methods and assumptions were as follows:

Inflation rate	2.50% per annum
Investment rate of return	4.00% net of expenses
Acturial cost method	Projected Unit Credit Cost Method
Amortization method	Level as a percentage of employee payroll
Amortization period	30-year, open amortization
Payroll growth	3.00% per annum
Healthcare cost trend rate	7.50% initial rate; 5.25% ultimate rate
Dental cost trend rate	4.00% per year

Deferred Compensation

The Department participates with Brazos County, Texas in offering its employees a deferred compensation plan created in accordance with Internal Revenue Code Section 457. The Plan, as amended, is available to all Department employees, and permits them to defer a portion of their salary until future years. The Plan funds are not available to employees until termination, retirement, death, or emergency. Neither the Department nor Brazos County are the Plan administrator or the trustee, therefore the assets of the Plan are not a reportable fund within the Department's financial statements.

NOTE 10 - CONTINGENT LIABILITIES

The Department is not currently a defendant in any lawsuits, nor is the Department aware of any pending litigation. All outstanding issues were resolved by the end of the fiscal year and all had arisen in the normal course of the Department's operations.

The Department is self-insured for employee and dependent health insurance. The Department has completely funded all the current requirements related to current and future liabilities related to health insurance.

The Department receives various grants that are subject to audit and adjustment by the grantor agencies. Any disallowed expenditure will become a liability of the Department. The amount cannot be determined at this time, but the Department expects such amounts, if any, to be immaterial.

37

NOTE 9 – OTHER POST EMPLOYMENT BENEFITS (OPEB)

Actuarial Methods and Assumptions

Actuarial valuation of an ongoing plan involves estimates of the value of reported amounts and assumptions about the probability of occurrence of events far into the future. The actuarial assumptions used in calculating the Department's UAAL and ARC are elaborated later in this note. Amounts determined regarding the funded status of the plan and the annual required contributions of the employer are subject to continual revisions as actual results are compared with past expectations and new estimates are made about the future.

Additional Disclosure

Actuarial valuations involve estimates of the value of reported amounts and assumptions about the probability of events in the future. Amounts determined regarding the funded status and the ARC of the retiree healthcare plan are subject to continual revision as actual results are compared to past expectations and new estimates are made about the future. The schedule of funding progress, presented as Required Supplementary Information, following the notes to the financial statements, presents multiyear trend information about whether the actuarial value of plan assets are increasing or decreasing over time relative to the actuarial accrued liability for benefits.

continued

continued

NOTE 11 – COOPERATIVE AGREEMENT

Annually, the Members of the Department enter a cooperative agreement, which provides that the members provide the Department with supplemental financial support for operations. The supplemental support allows the Department the financial capability to give adequate effect to the health services required in the jurisdiction.

For the year ended September 30, 2017, the monetary support by jurisdiction was as follows:

Entity	Budget	<u>Actual</u>
Brazos County	\$ 326,500	\$ 326,500
City of Bryan	326,500	326,500
City of College Station	326,500	326,500
TOTALS	\$ 979,500	\$ 979,500

The Agreement also requires the Members of the Department to pay for actual health services provided to the jurisdictions. The agreement for the fiscal year ended September 30, 2017, includes a provision that any unencumbered funds at the end of the fiscal year are to be retained by the Department as "public health funds." These funds are to be used by the Department in a manner equally beneficial to each of the parties. During the year ended September 30, 2017, the health service fees collected by the Department for each jurisdiction were as follows:

Entity	Budget		Actual
Brazos County	\$	115,000	\$ 116,510
City of Bryan		190,000	211,655
City of College Station		225,000	 245,850
TOTALS	\$	530,000	\$ 574,015

In addition, the Department tests water samples for the Members and other State agencies at no charge. The value of the water analysis rendered for the year ended September 30, 2017, was as follows:

	<u>Number Of</u>			
Entity	Procedures	Value		
City of Bryan	1,131	\$	22,620	
City of College Station	1,236		24,720	
TOTALS	2,367	\$	47,340	

NOTE 12 – NEW ACCOUNTING PRONOUNCEMENTS


The following new GASB pronouncements will be effective for the County in subsequent fiscal years:

• The Governmental Accounting Standards Board has issued Statement No. 74 ("GASB 74"), "Financial Reporting for Postemployment Benefit Plans Other Than Pension Plans" which will be effective for the Department in the fiscal year ending September 30, 2018. This statement replaces Statement No. 43, "Financial Reporting for Postemployment Benefit Plans Other Than Pension Plans, as amended, and No. 57, "OPEB Measurements by Agent Employers and Agent Multiple-Employer Plans". It improves the usefulness of


NOTE 12 – NEW ACCOUNTING PRONOUNCEMENTS

information about postemployment benefits other than pensions (other postemployment benefits or OPEB) included in the general purpose external financial reports of state and local governmental OPEB plans for making decisions and assessing accountability. GASB 74 is not expected to have a significant impact on the Department's financial statements.

The Governmental Accounting Standards Board has issued Statement No. 75 ("GASB 75"), "Accounting and Financial Reporting for Postemployment Benefits Other Than Pensions" which will be effective for the Department in the fiscal year ending September 30, 2018. This Statement replaces the requirements of Statements No. 45, "Accounting and Financial Reporting by Employers for Postemployment Benefits Other Than Pensions", as amended, and No. 57, "OPEB Measurements by Agent Employers and Agent Multiple-Employer Plans", for OPEB. The scope of this Statement addresses accounting and financial reporting for OPEB that is provided to the employees of state and local governmental employers. This Statement establishes standards for recognizing and measuring liabilities, deferred outflows of resources, deferred inflows of resources, and expense/expenditures. For defined benefit OPEB, this Statement identifies the methods and assumptions that are required to be used to project benefit payments, discount projected benefit payments to their actuarial present value, and attribute that Note disclosure and required present value to periods of employee service. supplementary information requirements about defined benefit OPEB also are addressed. GASB 75 is expected to have a significant impact on the Department, however the full effect is not known at this time.



BRAZOS COUNTY HEALTH DISTRICT REQUIRED SUPPLEMENTARY INFORMATION



BRAZOS COUNTY HEALTH DISTRICT GENERAL FUND SCHEDULE OF REVENUES, EXPENDITURES, AND CHANGES IN FUND BALANCE -BUDGET AND ACTUAL For the Year Ended September 30, 2017

	Original Budget		
REVENUES			
Intergovernmental			
Brazos County	\$ 968,229	\$ 968,229	\$ 1,322,478
City of Bryan	326,500	326,500	326,500
City of College Station	331,000	331,000	331,000
Texas Department of State Health Services	1,018,409	1,018,409	1,121,666
Texas Health and Human Services Commission	208,000	208,000	7,080
Program Revenue			
Health Service Fees	530,000	530,000	574,015
Clinic	125,000	125,000	121,379
Environmental	25,000	25,000	13,380
Laboratory	65,000	65,000	68,548
Interest	4,500	4,500	4,081
Other	3,500	3,500	3,202
TOTAL REVENUES	3,605,138	3,605,138	3,893,329
EXPENDITURES	0.150.070	2 1 77 200	2 120 01 6
Salary and Wages	2,153,973	2,157,308	2,428,016
Employee Benefits	845,507	842,172	754,424
Departmental Support	745,723	742,923	750,207
Repairs and Maintenance	34,780	39,080	26,863
Minor Acquisitions	53,036	51,540	19,970
Contract Services	119,700	120,276	66,820
Facility	191,381	191,381	191,381
Professional Services	126,556	126,056	69,968
Community Contracts	100,000	100,000	4,916
Capital Outlay	67,000	66,920	59,968
TOTAL EXPENDITURES	4,437,656	4,437,656	4,372,533
Net Change in Fund Balance	(832,518)	(832,518)	(479,204)
FUND BALANCE AT OCTOBER 1, 2016	1,590,359	1,590,359	1,590,359
FUND BALANCE AT SEPTEMBER 30, 2017	\$ 757,841	\$ 757,841	\$ 1,111,155

BRAZOS COUNTY HEALTH DISTRICT

Required Supplementary Information Other Post Employment Benefits Schedule of Funding Progress September 30, 2017

Actuarial Valuation	Actuarial Value of	Actuarial Accrued	Unfunded AAL	Funded	Covered	UAAL as a Percentage of Covered
Date	Assets (a)	Liability (AAL) (b)	(UAAL) (b-a)	Ratio (a/b)	Payroll (c)	Payroll ((b-a)/c)
1/1/2014 1/1/2016 1/1/2016	- -	2,331,024 3,754,103 3,754,103	2,331,024 3,754,103 3,754,103	0.00% 0.00% 0.00%	1,067,104 1,370,780 1,370,780	218.4% 273.9% 273.9%

BRAZOS COUNTY HEALTH DISTRICT

Required Supplementary Information

Schedule of Changes in the Department's Net Pension Liability and Related Ratios

September 30, 2017

	Year Ended December 31, 2016		Year Ended December 31, 2015	
Total pension liability				
Service cost	\$	239,918	\$	211,535
Interest on total pension liability		614,986		562,710
Effect of plan changes		-		(42,724)
Effect of economic/demographic gains or losses		19,157		(70,214)
Effect of assumptions changes or inputs		-		76,363
Benefit payments/refunds of contributions		(297,550)		(263,552)
Net change in total pension liability		576,511		474,118
Total pension liability - beginning		7,109,113		6,634,995
Total pension liability - ending (a)	\$	7,685,624	\$	7,109,113
Plan fiduciary net positionContributions - employerContributions - employeeNet investment incomeBenefit payments/refunds of contributionsAdministrative expensesEffect of change in proportionOtherNet change in plan fiduciary net position	\$	265,863 113,496 474,795 (297,550) (5,165) (30,013) 11,498 532,924	\$	205,969 104,206 (81,668) (263,552) (4,519) (30,500) <u>4,001</u> (666,063)
Plan fiduciary net position - beginning		5,938,595		6,004,658
Plan fiduciary net position - ending (b)	\$	6,471,519	\$	5,938,595
Department's net pension liability - ending (a) - (b)	\$	1,214,105	\$	1,170,518
Plan fiduciary net position as a percentage of the total pension liability		84.20%		83.53%
Covered-employee payroll	\$	1,625,812	\$	1,374,391
Department's net pension liability as a percentage of covered-employee payroll		74.68%		85.17%

Note: This schedule represents only the years for which the new GASB statements have been implemented

BRAZOS COUNTY HEALTH DISTRICT

Required Supplementary Information

Schedule of Department Contributions

September 30, 2017

Benefit payments/refunds of contributions									
Year	Actuarially			Actual		Contribution		Pensionable	Actual Contribution
Ending	De	etermined	E	Employer		Deficiency		Covered	as a % of Covered
September 30	Co	ntribution	Co	ontribution		(Excess)		Payroll	Payroll
2008	\$	123,969	\$	138,149	\$	(14,180)	\$	1,170,752	11.8%
2009		131,862		145,992		(14,130)		1,237,219	11.8%
2010		141,354		148,923		(7,568)		1,251,452	11.9%
2011		149,958		150,210		(253)		1,259,098	11.9%
2012		140,292		146,069		(5,778)		1,180,836	12.4%
2013		125,075		166,213		(41,138)		1,273,663	13.1%
2014		167,594		180,150		(12,556)		1,286,788	14.0%
2015		180,121		192,415		(12,294)		1,374,391	14.0%
2016		196,994		227,614		(30,619)		1,625,812	14.0%
2017	\$	213,764	\$	276,200	\$	(62,436)	\$	1,673,939	16.5%

Notes to Schedule


Valuation timing:


Actuarially determined contribution rates are calculated as of December 31, two years prior to the end of the fiscal year in which contributions are reported

Methods and assumptions used to determine contribution rates:

Actuarial cost method	Entry age
Amortization method	Level percentage of payroll, closed
Remaining amortization period	14.1 years (based on contribution rate calculated in 12/31/2016 valuation)
Asset valuation method	5-year smoothed market
Inflation	3.0%
Salary increases	Varies by age and service. 4.9% average over career including inflation
Investment rate of return	8%, net of investment expenses, including inflation
Retirement age	Members who are eligible for service retirement are assumed to commence receiving benefit payments based on age. The average age at service retirement for recent retirees is 61.
Mortality	In the 2015 actuarial valuation, assumed life expectancies were adjusted as a result of adopting a new projection scale (110% of the MP-2014 Ultimate Scale) for 2014 and later. Previously Scale AA had been used. The base table is the RP-2000 table with Scale AA to 2014.
Changes in the plan provisions reflected in the schedule	No changes in plan provisions are reflected in the Schedule of Employer Contributions.

BRAZOS COUNTY HEALTH DISTRICT STATISTICAL SECTION





BRAZOS COUNTY HEALTH DISTRICT COMPARATIVE ANALYSIS OF DIVISIONAL EXPENSES For The Twelve Month Period Ended September 30, 2017 With Comparative Totals for Years Ended September 30, 2015 and 2016 (Unaudited)

		Infectious	Regional	HHSC Med
Expenditures Salary and Wages	Administration \$ 218,633	Environmental \$ 570,094	Clinic \$ 159,587	Lab \$ 91,405	Immunization \$ 314,908	Disease \$ 59,622	Health \$ 105,175	Records \$
Employment Benefits	156,014	250,349	60,831	35,670	128,386	22,202	43,497	
Departmental Support	20,141	9,725	7,303	36,075	11,921	4,234	25,119	
Repairs & Maintenance	1,589	20,953		999		213		
Minor Acquisition	14,263	1,059		1,100		3,548		
Contract Services	3,560			3,260				60,000
Facility								
Professional Services	25,424	1,222	12,011	12,789				
Community Contracts								
Capital Outlay	35,564	24,404						
TOTALS	\$ 475,188	\$ 877,806	\$ 239,732	\$ 181,298	\$ 455,215	\$ 89,819	\$ 173,791	\$ 60,000
For the Year Ended:								
September 30, 2016	\$ 411,706	\$ 814,424	\$ 275,696	\$ 173,619	\$ 419,182	\$ 55,818	\$ 172,374	\$ 112,496
September 30, 2015	\$ 414,100	\$ 695,326	\$ 262,341	\$ 154,812	\$ 400,396	\$	\$ 157,914	\$ 31,989

					In	-Kind Supp	ort	
	D : (D . (n	City of	Department	Health
HHSC HIV Testing	Bioterrorism Preparedness	Bioterrorism Discretionary	Tuberculosis	Totals	Brazos County	College Station	of State Health Services	District Totals
\$	\$ 106,655	\$	\$ 52,003	\$ 1,678,082	\$ 749,934	\$	\$	\$ 2,428,016
	35,422		22,053	754,424				754,424
5,035	2,040		5,424	127,017	46,660		576,530	750,207
	3,109			26,863				26,863
				19,970				19,970
				66,820				66,820
					186,881	4,500		191,381
			6,021	57,467	12,501			69,968
4,916				4,916				4,916
				59,968				59,968
\$ 9,951	\$ 147,226	\$	\$ 85,501	\$ 2,795,527	\$ 995,976	\$ 4,500	\$ 576,530	\$ 4,372,533
\$ 24,858	\$ 140,676	\$ 25,096	\$ 86,354	\$ 2,712,299	\$ 593,808	\$ 4,500	\$ 486,542	\$ 6,509,448
\$ 14,925	\$ 141,577	\$ 13,793	\$ 80,386	\$ 2,367,559	\$ 503,932	\$ 4,500	\$ 457,580	\$ 3,333,571

BRAZOS COUNTY HEALTH DISTRICT COMPARATIVE ANALYSIS OF GRANT FUNDING SUPPORT DEPARTMENT OF STATE HEALTH SERVICES For The Twelve Month Period Ended August 31, 2017 (Unaudited)

	DSHS	Program: CPS/	HAZARDS	DSHS Program: RLSS/LPHS					
Expenditures	DSHS Budget	DSHS Expense Support	Department Expense Support	DSHS Budget	DSHS Expense Support	Department Expense Support			
Personnel	\$ 93,816	\$ 97,866	\$	\$ 61,611	\$ 61,611	\$ 38,039			
Fringe Benefits	31,034	32,980		26,148	26,148	16,100			
Travel	1,125	1,126				1,579			
Equipment									
Supplies	4,899	54				498			
Contractual									
Other	4,550	2,947				22,950			
TOTALS	\$ 135,424	\$ 134,973	\$	\$ 87,759	\$ 87,759	\$ 79,165			


	DSHS	Program: IMM/LOCALS				DSHS Program: TB/PC Federal					
Expenditures	DSHS Budget	DSHS Expense Support	Department Expense Support		DSHS Budget		DSHS Expense Support		Department Expense Support		
Personnel	\$ 127,502	\$ 127,502	\$	80,277	\$	13,480	\$	13,480	\$	3,644	
Fringe Benefits	53,193	53,193		27,701		5,623		5,623		1,357	
Travel				1,675							
Equipment											
Supplies				4,434							
Contractual											
Other				2,144						4,572	
TOTALS	\$ 180,695	\$ 180,695	\$	116,231	\$	19,103	\$	19,103	\$	9,573	

	DSH	S Program: TB	S/PC State	DSHS Program: IDCU/SUREB				
		DSHS	Department		DSHS	Department		
	DSHS	Expense	Expense	DSHS	Expense	Expense		
Expenditures	Budget	Support	Support	Budget	Support	Support		
Personnel	\$ 16,122	\$ 16,122	\$ 10,126	\$ 62,583	\$ 59,624	\$		
Fringe Benefits	6,726	6,726	4,982	34,533	21,921			
Travel				1,202	3,852			
Equipment								
Supplies			28	7,258	4,143			
Contractual				7,500				
Other			6,424	2,000				
TOTALS	\$ 22,848	\$ 22,848	\$ 21,560	\$ 115,076	\$ 89,540	\$		


BRAZOS COUNTY HEALTH DISTRICT FUNCTIONAL DEMOGRAPHICS - INTERNAL PROCEDURES Service Area and Activity

(Unaudited)

					For The Years Ended September 30,				
	Activity	2017	2016	2015	2014	2013			
	Immunizations and								
Personal	Inoculations	8,541	8,771	7,842	6,958	7,854			
Health	TB Tests	1,032	1,070	888	714	1,059			
Services	STD Clinic	2,080	2,415	2,146	1,931	1,598			
	Home Visits	166	386	395	357	207			
	Inspections:								
	Restaurant	2,824	2,830	2,850	2,781	2,733			
	Child Care	90	101	86	114	95			
	Septic Systems	635	657	607	607	566			
Environmental	Swimming Pools	8	3	10	3	5			
Health	Substandard Building	3	7	6	2	8			
Services	Subdivision Reviews	23	12	24	24	15			
	TCEQ Applications	275	310	261	291	257			
	Foodhandlers Registered	987	1,181	1,177	1,489	1,546			
	Complaints	527	617	548	353	408			
	Letters Issued	980	924	789	761	909			
Laboratory	Water Samples Tested	5,950	6,264	6,342	6,418	6,231			
Services	STD Testing	7,148	7,296	7,236	6,410	5,405			
TOTALS		31,269	32,844	31,207	29,213	28,896			



COMPLIANCE REPORTS





Ingram, Wallis & Co., P.C.

CERTIFIED PUBLIC ACCOUNTANTS

INDEPENDENT AUDITORS' REPORT ON INTERNAL CONTROL OVER FINANCIAL REPORTING AND ON COMPLIANCE AND OTHER MATTERS BASED ON AN AUDIT OF FINANCIAL STATEMENTS PERFORMED IN ACCORDANCE WITH GOVERNMENT AUDITING STANDARDS

Brazos County Board of Health Brazos County Health District Bryan, Texas

We have audited, in accordance with the auditing standards generally accepted in the United States of America and the standards applicable to financial audits contained in *Government Auditing Standards* issued by the Comptroller General of the United States, the financial statements of the governmental activities and the general fund of the Brazos County Health District (the "Department") as of and for the year ended September 30, 2017, and the related notes to the financial statements, which collectively comprise the Department's basic financial statements, and have issued our report thereon dated March 16, 2018.

Internal Control over Financial Reporting

In planning and performing our audit of the financial statements, we considered the Department's internal control over financial reporting (internal control) to determine the audit procedures that are appropriate in the circumstances for the purpose of expressing our opinions on the financial statements, but not for the purpose of expressing an opinion on the effectiveness of the Department's internal control. Accordingly, we do not express an opinion on the effectiveness of the Department's internal control.

A *deficiency in internal control* exists when the design or operation of a control does not allow management or employees, in the normal course of performing their assigned functions, to prevent, or detect and correct, misstatements on a timely basis. A *material weakness* is a deficiency, or a combination of deficiencies, in internal control, such that there is a reasonable possibility that a material misstatement of the entity's financial statements will not be prevented, or detected and corrected on a timely basis. A *significant deficiency* is a deficiency, or a combination of deficiencies, in internal control weakness, yet important enough to merit attention by those charged with governance.

Our consideration of internal control was for the limited purpose described in the first paragraph of this section and was not designed to identify all deficiencies in internal control that might be material weaknesses or, significant deficiencies. Given these limitations, during our audit we did not identify any deficiencies in internal control that we consider to be material weaknesses. However, material weaknesses may exist that have not been identified.

Compliance and Other Matters

As part of obtaining reasonable assurance about whether the Department's financial statements are free from material misstatement, we performed tests of its compliance with certain provisions of laws, regulations, contracts, and grant agreements, noncompliance with which could have a direct and material effect on the determination of financial statement amounts. However, providing an opinion on compliance with those provisions was not an objective of our audit, and accordingly, we do not express such an opinion. The results of our tests disclosed no instances of noncompliance or other matters that are required to be reported under *Government Auditing Standards*.

Purpose of this Report

The purpose of this report is solely to describe the scope of our testing of internal control and compliance and the results of that testing, and not to provide an opinion on the effectiveness of the entity's internal control or on compliance. This report is an integral part of an audit performed in accordance with *Government Auditing Standards* in considering the entity's internal control and compliance. Accordingly, this communication is not suitable for any other purpose.

Bryan, Texas March 16, 2018

Impon, Walles : Canpon

BRAZOS COUNTY HEALTH DISTRICT SCHEDULE OF FINDINGS AND QUESTIONED COSTS FOR THE YEAR ENDED SEPTEMBER 30, 2017

SECTION I - SUMMARY OF AUDITORS' RESULTS

Financial Statements

Type of auditor's report issued: unmodified						
Internal control over financial reporting:						
• Material weakness(es) identified?	yesX_no					
• Significant deficiency(ies) identified that are not considered to be material weaknesses?	none yes <u>X</u> reported					
Noncompliance material to financial statements noted?	yes <u>X</u> no					

SECTION II - FINANCIAL STATEMENT FINDINGS

There were no findings related to the financial statements which are required to be reported in accordance with *Government Auditing Standards*.

SECTION III - FEDERAL AND STATE AWARD FINDINGS AND QUESTIONED COSTS

N/A

BRAZOS COUNTY HEALTH DISTRICT SCHEDULE OF FINDINGS AND QUESTIONED COSTS FOR THE YEAR ENDED SEPTEMBER 30, 2017 STATUS OF PRIOR YEAR FINDINGS AND QUESTIONED COSTS

SECTION II - FINANCIAL STATEMENT FINDINGS

There were no findings related to the financial statements which are required to be reported in accordance with *Government Auditing Standards*.

SECTION III - FEDERAL AWARD FINDINGS AND QUESTIONED COSTS

N/A

